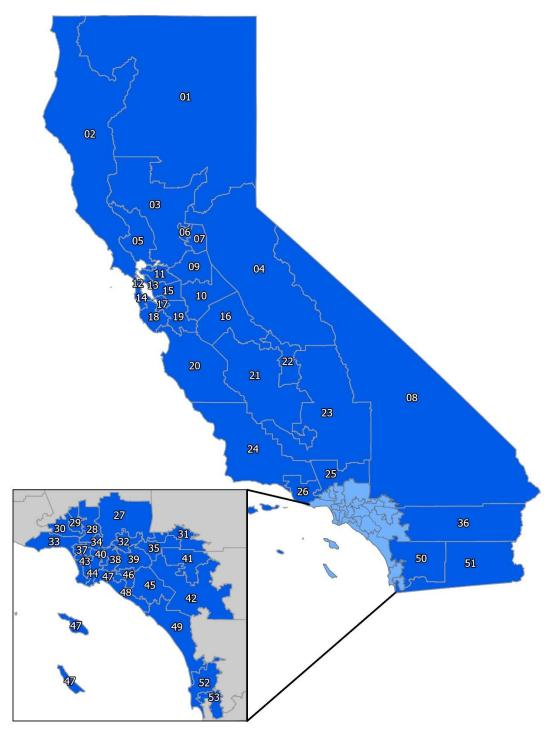
Appendix III: District Factsheets



Economic impacts generated by national security spending are detailed in factsheets for all 53 California congressional districts. The full California Statewide National Security Economic Impacts, 2021 Congressional Districts Supplement is available on the Governor's Military Council homepage at militarycouncil.ca.gov.

2021

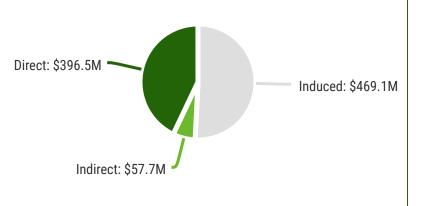
California Statewide National Security Economic Impacts Study

CA-01

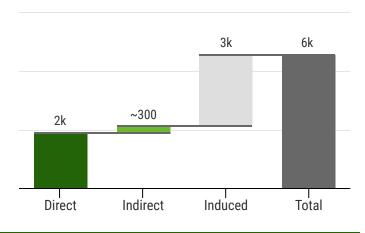
In FY 2020, **CA-01** had about **2,000** national security employees and received **\$345.4 million** in national security investment, generating about:

\$923.3 million

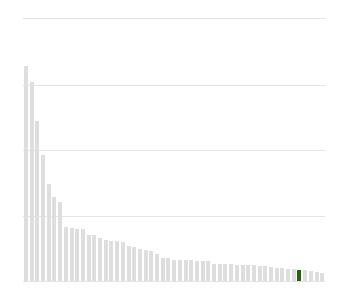
in economic activity



6,000 full-time equivalent jobs



Ranking 49 out of 53 districts in total output



California Research Bureau
California State Library

2.0% of the district's total employment

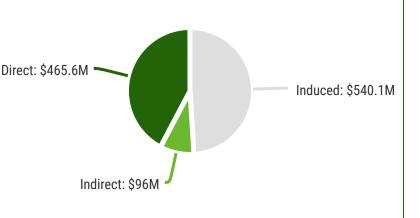


*Figures may not sum due to rounding

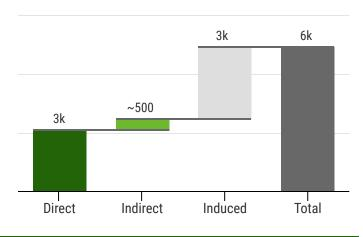
California Statewide National Security Economic Impacts Study

In FY 2020, **CA-02** had about **2,000** national security employees and received **\$413.0 million** in national security investment, generating about:

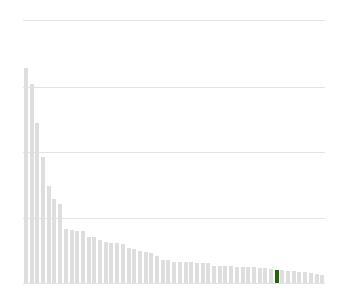
\$1.1 billion in economic activity



6,000 full-time equivalent jobs



Ranking 45 out of 53 districts in total output



California Research Bureau
California State Library

1.8% of the district's total employment



*Figures may not sum due to rounding

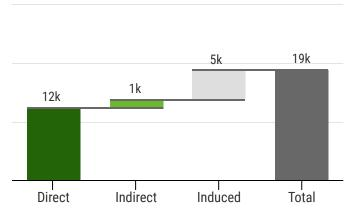
In FY 2020, **CA-03** had about **14,000** national security employees and received **\$475.6** million in national security investment, generating about:

\$3.6 billion in economic activity

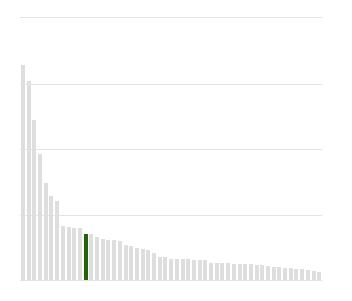
Induced: \$0.8B

Direct: \$2.5B

19,000 full-time equivalent jobs



Ranking 12 out of 53 districts in total output



California Research Bureau
California State Library

5.8% of the district's total employment



*Figures may not sum due to rounding

2021

California Statewide National Security Economic Impacts Study

CA-04

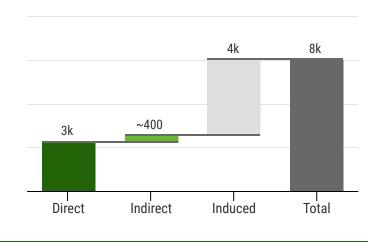
In FY 2020, **CA-04** had about **2,000** national security employees and received **\$457.3 million** in national security investment, generating about:

\$1.1 billion

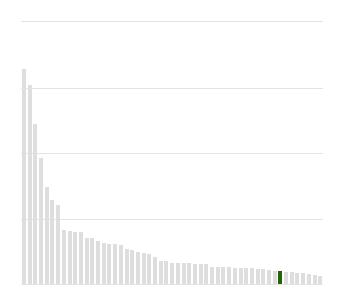
in economic activity



8,000 full-time equivalent jobs



Ranking 46 out of 53 districts in total output



California Research Bureau
California State Library

2.3% of the district's total employment

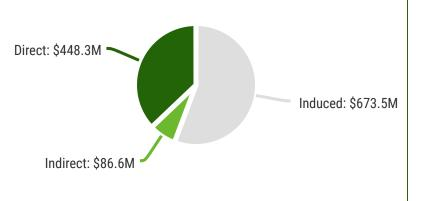


*Figures may not sum due to rounding

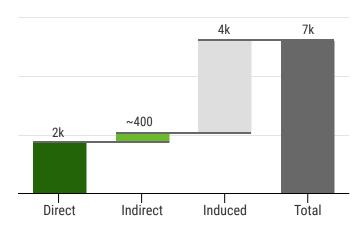
In FY 2020, **CA-05** had about **2,000** national security employees and received **\$548.2 million** in national security investment, generating about:

\$1.2 billion

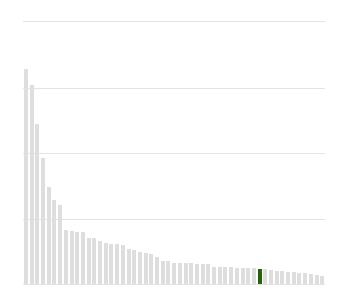
in economic activity



7,000 full-time equivalent jobs



Ranking 42 out of 53 districts in total output



California Research Bureau
California State Library

1.8% of the district's total employment



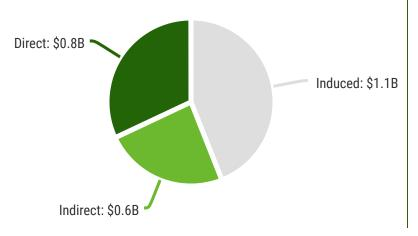
*Figures may not sum due to rounding

California Statewide National Security Economic Impacts Study

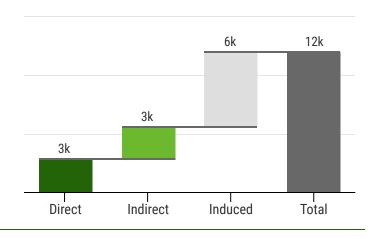
In FY 2020, **CA-06** had about **2,000** national security employees and received **\$770.0 million** in national security investment, generating about:

\$2.5 billion

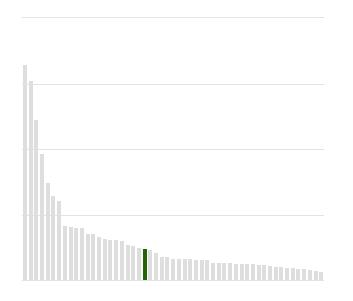
in economic activity



12,000 full-time equivalent jobs



Ranking 22 out of 53 districts in total output



California Research Bureau
California State Library

3.5% of the district's total employment

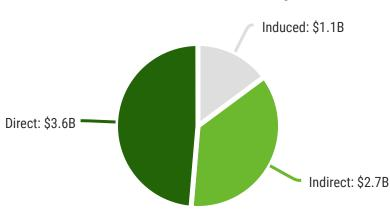


*Figures may not sum due to rounding

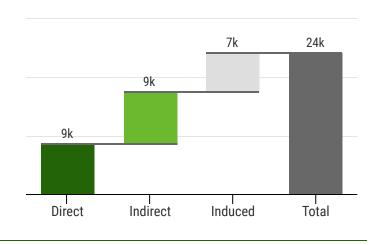
In FY 2020, **CA-07** had about **2,000** national security employees and received **\$6.5** billion in national security investment, generating about:

\$7.5 billion

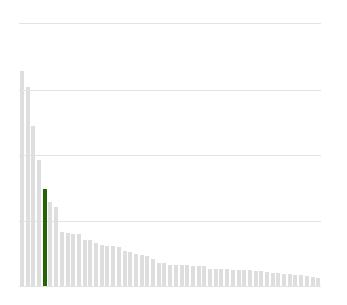
in economic activity



24,000 full-time equivalent jobs



Ranking 5 out of 53 districts in total output



California Research Bureau
California State Library

6.9% of the district's total employment



*Figures may not sum due to rounding

California Statewide National Security Economic Impacts Study

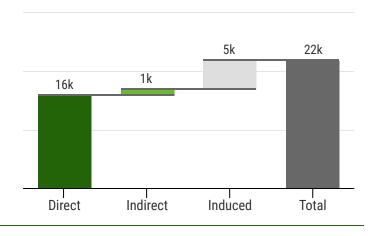
In FY 2020, **CA-08** had about **20,000** national security employees and received **\$231.7 million** in national security investment, generating about:

\$4.1 billion in economic activity

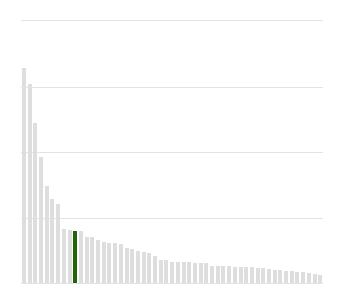
Induced: \$0.7B

Indirect: \$0.2B

22,000 full-time equivalent jobs



Ranking 10 out of 53 districts in total output



California Research Bureau
California State Library

7.8% of the district's total employment

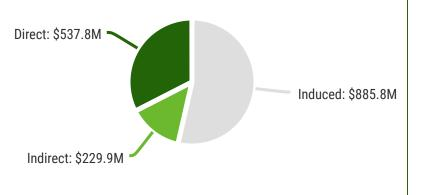


*Figures may not sum due to rounding

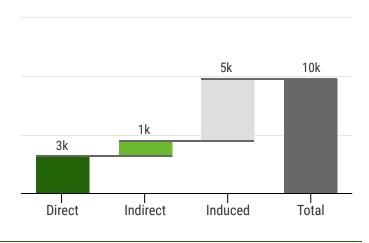
In FY 2020, **CA-09** had about **2,000** national security employees and received **\$283.5 million** in national security investment, generating about:

\$1.7 billion

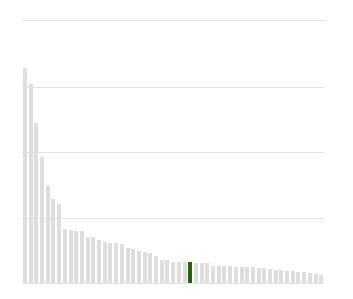
in economic activity



10,000 full-time equivalent jobs



Ranking 30 out of 53 districts in total output





3.0% of the district's total employment



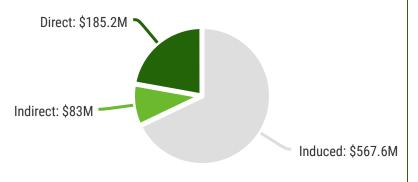
*Figures may not sum due to rounding

California Statewide National Security Economic Impacts Study

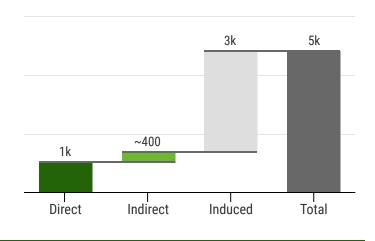
In FY 2020, **CA-10** had about **1,000** national security employees and received **\$310.5 million** in national security investment, generating about:

\$835.8 million

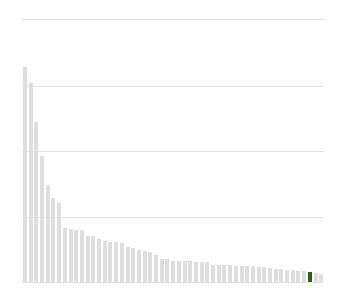
in economic activity



5,000 full-time equivalent jobs



Ranking **51** out of **53** districts in total output





1.5% of the district's total employment



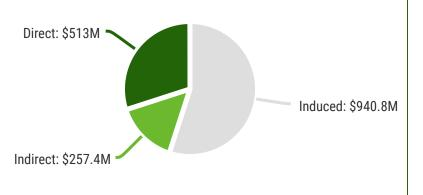
*Figures may not sum due to rounding

California Statewide National Security Economic Impacts Study

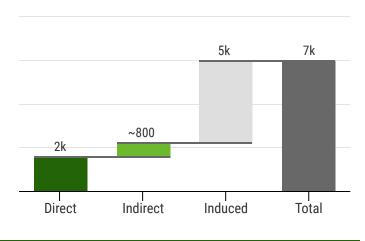
In FY 2020, **CA-11** had about **1,000** national security employees and received **\$483.9 million** in national security investment, generating about:

\$1.7 billion

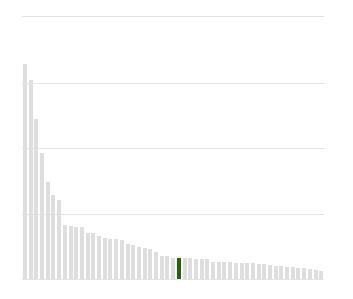
in economic activity



7,000 full-time equivalent jobs



Ranking 28 out of 53 districts in total output





2.0% of the district's total employment



*Figures may not sum due to rounding

California Statewide National Security Economic Impacts Study

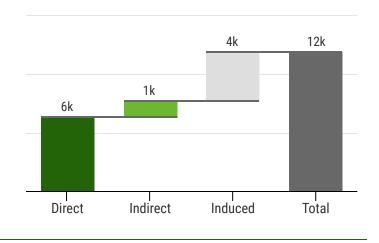
In FY 2020, **CA-12** had about **5,000** national security employees and received **\$348.4 million** in national security investment, generating about:

\$3.2 billion in economic activity

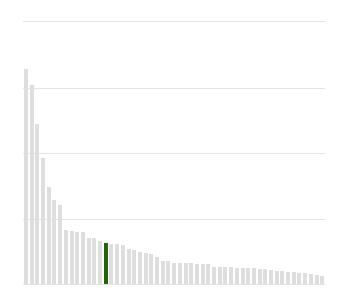
Direct: \$1.6B

Indirect: \$0.5B

12,000 full-time equivalent jobs



Ranking 15 out of 53 districts in total output



California Research Bureau
California State Library

2.6% of the district's total employment

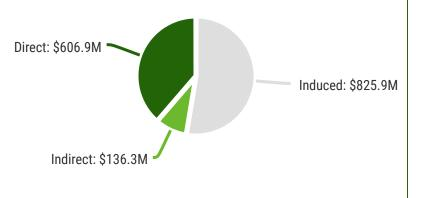


*Figures may not sum due to rounding

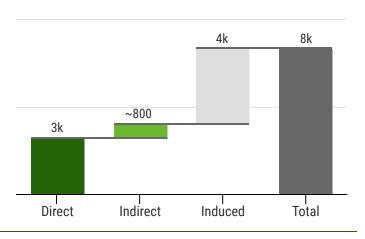
In FY 2020, **CA-13** had about **2,000** national security employees and received **\$333.2 million** in national security investment, generating about:

\$1.6 billion

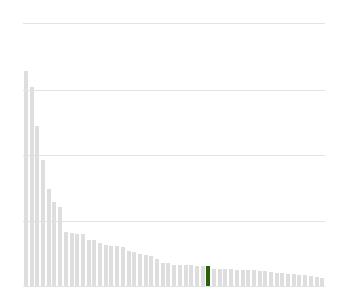
in economic activity



8,000 full-time equivalent jobs



Ranking 33 out of 53 districts in total output





2.1% of the district's total employment



*Figures may not sum due to rounding

In FY 2020, **CA-14** had about **600** national security employees and received **\$1.0 billion** in national security investment, generating about:

\$2.4 billion in economic activity

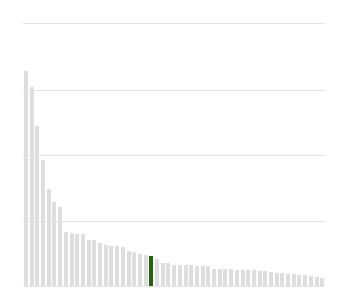
Direct: \$1B Induced: \$1B

9,000 full-time equivalent jobs

Induced

Total

Ranking 23 out of 53 districts in total output





2.2% of the district's total employment

Indirect

Direct



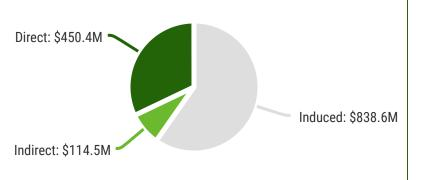
*Figures may not sum due to rounding

California Statewide National Security Economic Impacts Study

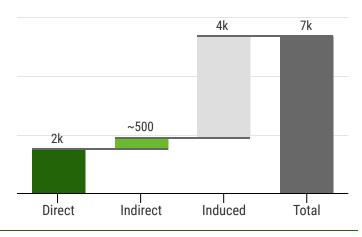
In FY 2020, **CA-15** had about **2,000** national security employees and received **\$279.2 million** in national security investment, generating about:

\$1.4 billion

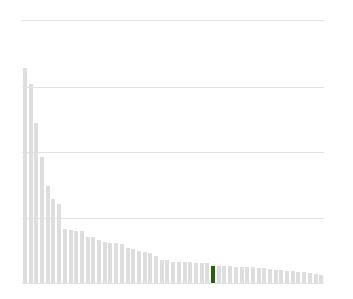
in economic activity



7,000 full-time equivalent jobs



Ranking 34 out of 53 districts in total output





1.7% of the district's total employment



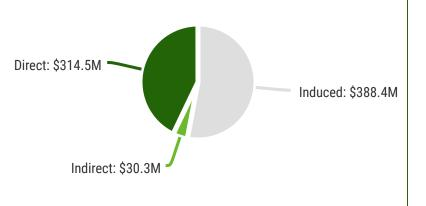
*Figures may not sum due to rounding

California Statewide National Security Economic Impacts Study

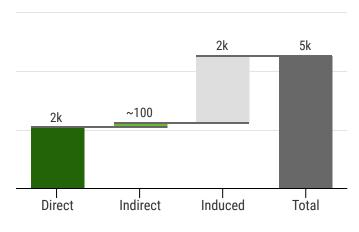
In FY 2020, **CA-16** had about **2,000** national security employees and received **\$223.5 million** in national security investment, generating about:

\$733.2 million

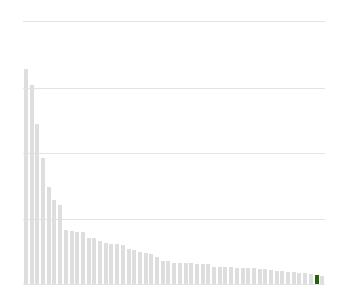
in economic activity



5,000 full-time equivalent jobs



Ranking 52 out of 53 districts in total output





1.7% of the district's total employment



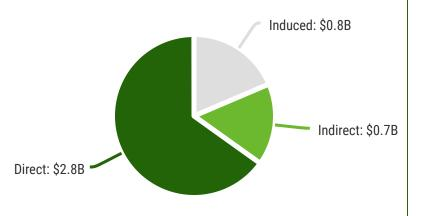
*Figures may not sum due to rounding

California Statewide National Security Economic Impacts Study

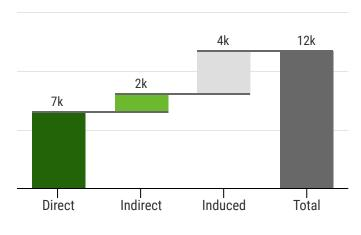
In FY 2020, **CA-17** had about **800** national security employees and received **\$2.8 billion** in national security investment, generating about:

\$4.2 billion

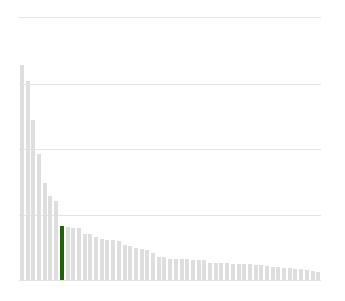
in economic activity



12,000 full-time equivalent jobs



Ranking 8 out of 53 districts in total output



California Research Bureau

California State Library

Full report available on the

2.9% of the district's total employment



*Figures may not sum due to rounding

California Statewide National Security

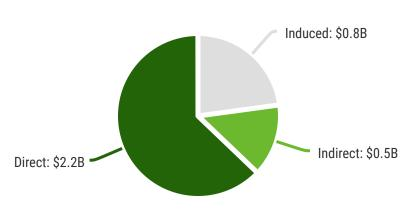
Economic Impacts Study

CA-18

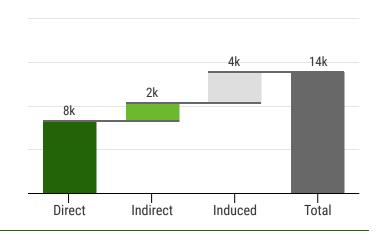
In FY 2020, **CA-18** had about **7,000** national security employees and received **\$658.8 million** in national security investment, generating about:

\$3.6 billion

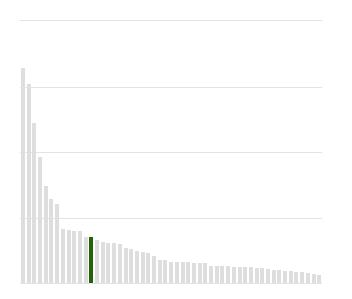
in economic activity



14,000 full-time equivalent jobs



Ranking 13 out of 53 districts in total output





3.7% of the district's total employment



*Figures may not sum due to rounding

California Statewide National Security Economic Impacts Study

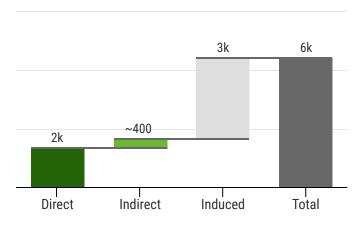
In FY 2020, **CA-19** had about **1,000** national security employees and received **\$349.1 million** in national security investment, generating about:

\$1.3 billion

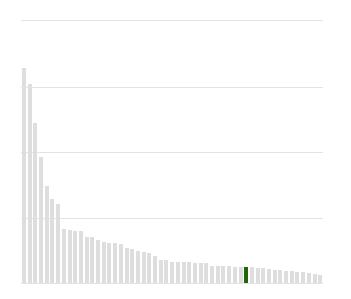
in economic activity



6,000 full-time equivalent jobs



Ranking 40 out of 53 districts in total output



California Research Bureau
California State Library

1.4% of the district's total employment



*Figures may not sum due to rounding

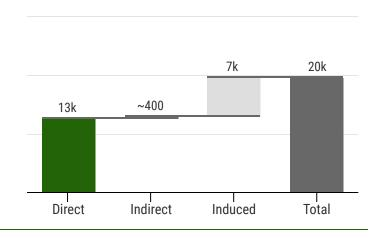
In FY 2020, **CA-20** had about **14,000** national security employees and received \$316.9 million in national security investment, generating about:

\$4.1 billion in economic activity

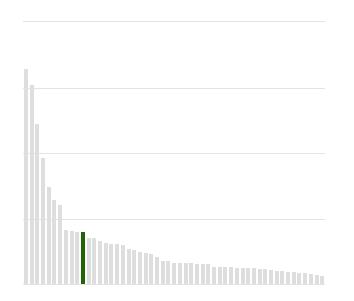
Induced: \$1.1B

Direct: \$2.9B

20,000 full-time equivalent jobs



Ranking 11 out of 53 districts in total output





5.8% of the district's total employment

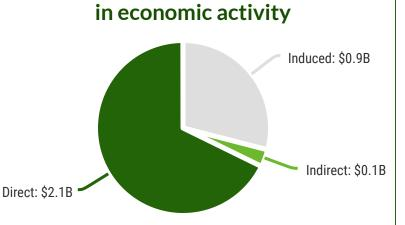


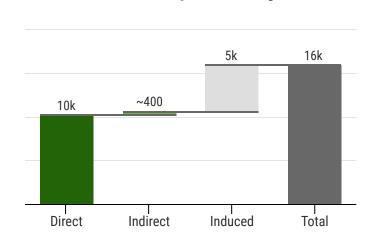
*Figures may not sum due to rounding

CA-21

In FY 2020, **CA-21** had about **12,000** national security employees and received **\$228.9 million** in national security investment, generating about:

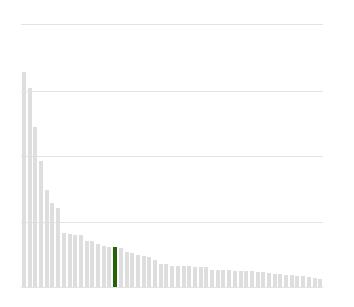
\$3.1 billion 16,000





full-time equivalent jobs

Ranking 17 out of 53 districts in total output





6.0% of the district's total employment



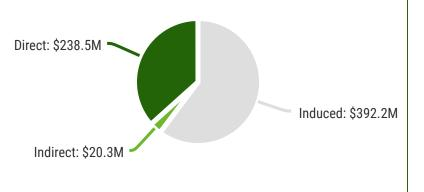
*Figures may not sum due to rounding

CA-22

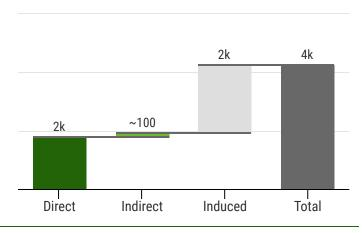
In FY 2020, **CA-22** had about **2,000** national security employees and received **\$249.1 million** in national security investment, generating about:

\$651.0 million

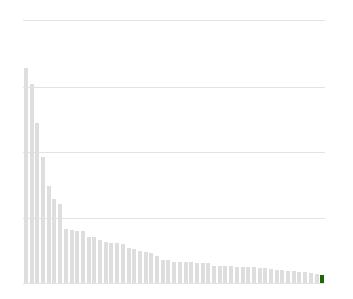
in economic activity



4,000 full-time equivalent jobs



Ranking 53 out of 53 districts in total output



California Research Bureau California State Library

1.3% of the district's total employment

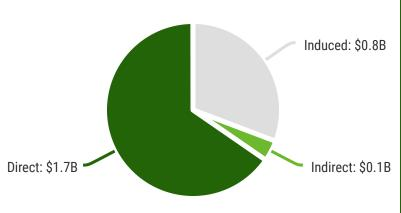


*Figures may not sum due to rounding

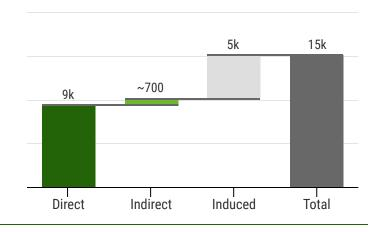
In FY 2020, **CA-23** had about **9,000** national security employees and received **\$462.3 million** in national security investment, generating about:

\$2.7 billion

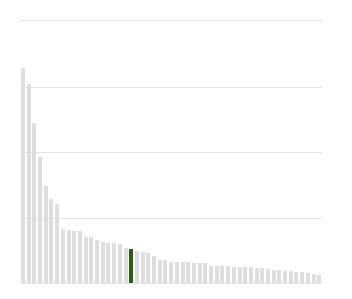
in economic activity



15,000 full-time equivalent jobs



Ranking 20 out of 53 districts in total output





5.1% of the district's total employment



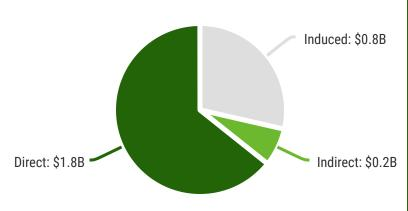
*Figures may not sum due to rounding

California Statewide National Security Economic Impacts Study

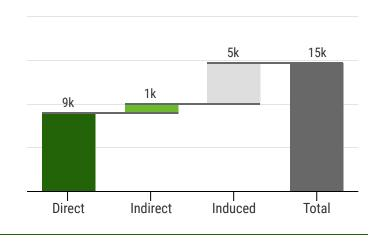
In FY 2020, **CA-24** had about **6,000** national security employees and received **\$671.0 million** in national security investment, generating about:

\$2.7 billion

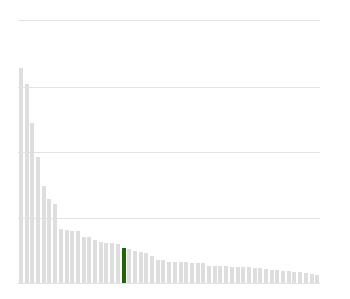
in economic activity



15,000 full-time equivalent jobs



Ranking 19 out of 53 districts in total output



California Research Bureau
California State Library

4.2% of the district's total employment



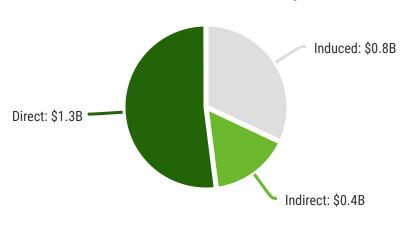
*Figures may not sum due to rounding

California Statewide National Security Economic Impacts Study

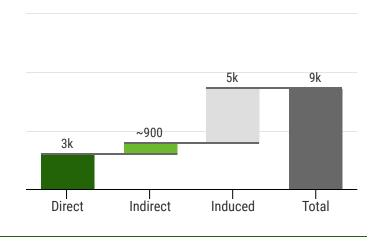
In FY 2020, **CA-25** had about **2,000** national security employees and received **\$1.1 billion** in national security investment, generating about:

\$2.5 billion

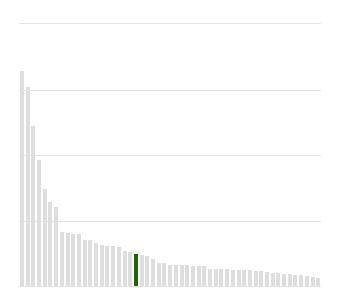
in economic activity



9,000 full-time equivalent jobs



Ranking 21 out of 53 districts in total output



California Research Bureau
California State Library

2.7% of the district's total employment

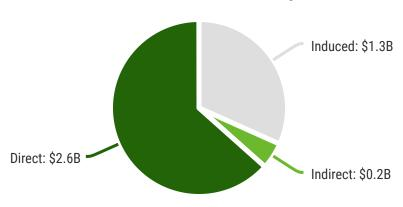


*Figures may not sum due to rounding

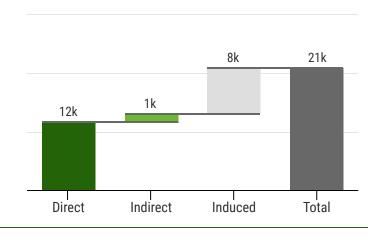
In FY 2020, **CA-26** had about **11,000** national security employees and received **\$764.6 million** in national security investment, generating about:

\$4.1 billion

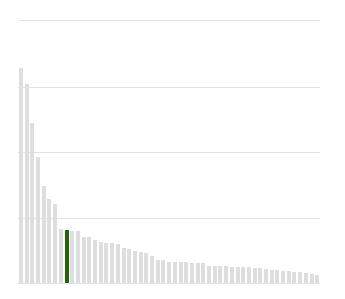
in economic activity



21,000 full-time equivalent jobs



Ranking 9 out of 53 districts in total output





5.9% of the district's total employment



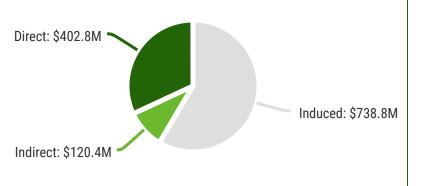
*Figures may not sum due to rounding

California Statewide National Security Economic Impacts Study

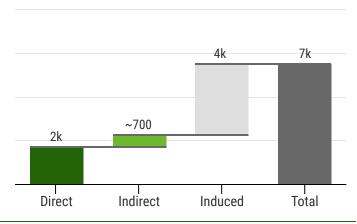
In FY 2020, **CA-27** had about **600** national security employees and received **\$341.8 million** in national security investment, generating about:

\$1.3 billion

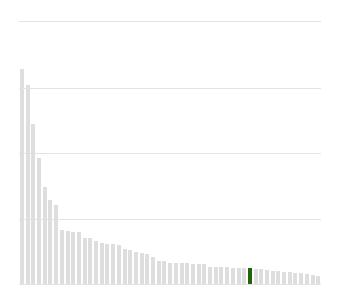
in economic activity



7,000 full-time equivalent jobs



Ranking **41** out of **53** districts in total output



California Research Bureau
California State Library

2.0% of the district's total employment

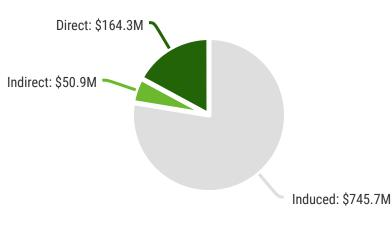


*Figures may not sum due to rounding

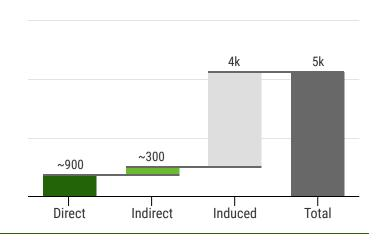
In FY 2020, **CA-28** had about **800** national security employees and received **\$80.6** million in national security investment, generating about:

\$960.9 million

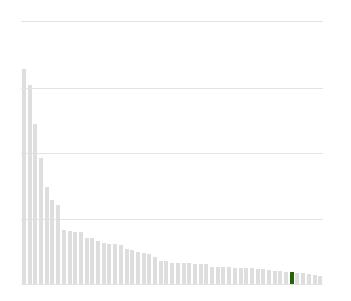
in economic activity



5,000 full-time equivalent jobs



Ranking 48 out of 53 districts in total output



California Research Bureau
California State Library

1.4% of the district's total employment



*Figures may not sum due to rounding

California Statewide National Security

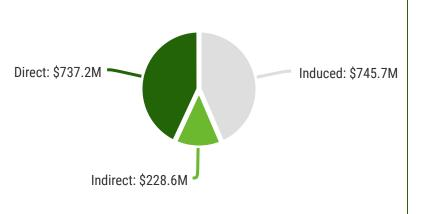
CA-29

Economic Impacts Study

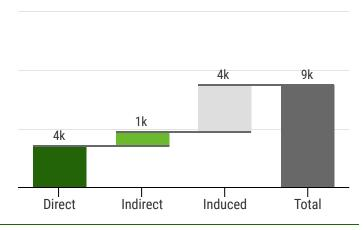
In FY 2020, **CA-29** had about **3,000** national security employees and received **\$376.0 million** in national security investment, generating about:

\$1.7 billion

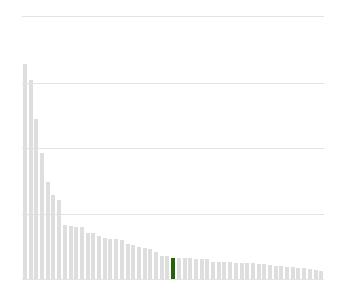
in economic activity



9,000 full-time equivalent jobs



Ranking 27 out of 53 districts in total output





2.5% of the district's total employment



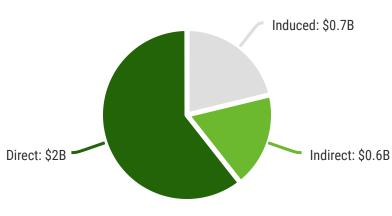
*Figures may not sum due to rounding

California Statewide National Security Economic Impacts Study

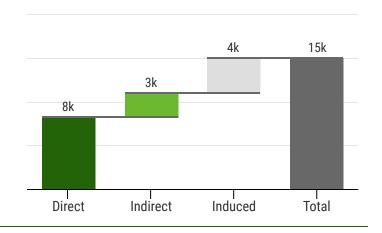
In FY 2020, **CA-30** had about **7,000** national security employees and received **\$688.0 million** in national security investment, generating about:

\$3.4 billion

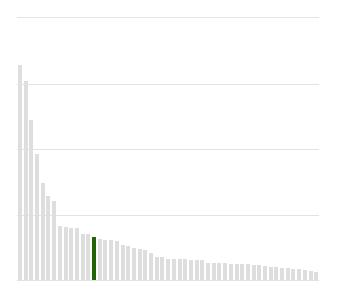
in economic activity



15,000 full-time equivalent jobs



Ranking 14 out of 53 districts in total output



California Research Bureau
California State Library

3.7% of the district's total employment



*Figures may not sum due to rounding

California Statewide National Security Economic Impacts Study

In FY 2020, **CA-31** had about **2,000** national security employees and received **\$283.8 million** in national security investment, generating about:

\$1.4 billion in economic activity

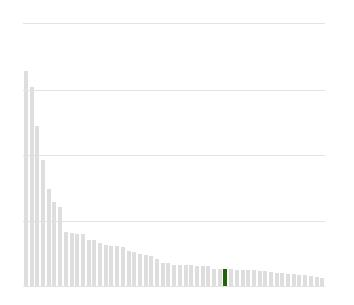


8,000 full-time equivalent jobs



Ranking 36 out of 53 districts in total output

Indirect: \$41.4M



California Research Bureau
California State Library

2.5% of the district's total employment

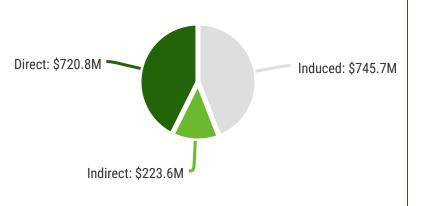


*Figures may not sum due to rounding

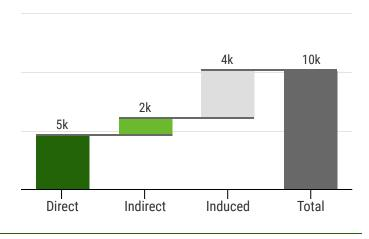
In FY 2020, **CA-32** had about **600** national security employees and received **\$831.1 million** in national security investment, generating about:

\$1.7 billion

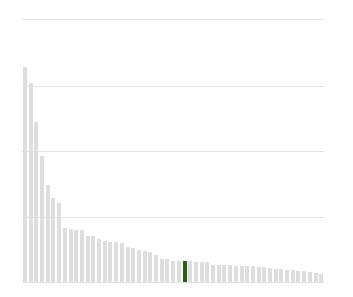
in economic activity



10,000 full-time equivalent jobs



Ranking 29 out of 53 districts in total output





3.0% of the district's total employment

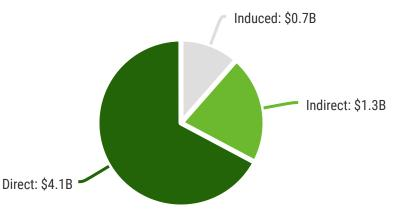


*Figures may not sum due to rounding

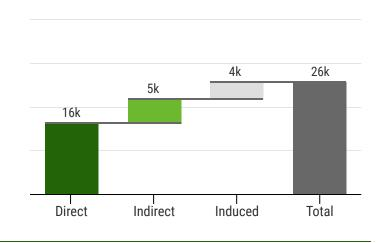
In FY 2020, **CA-33** had about **4,000** national security employees and received **\$3.5 billion** in national security investment, generating about:

\$6.1 billion

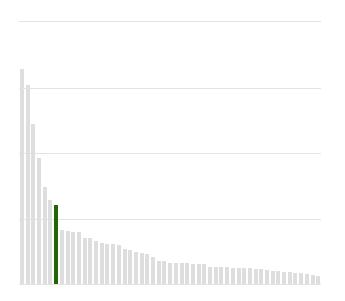
in economic activity



26,000 full-time equivalent jobs



Ranking 7 out of 53 districts in total output



California Research Bureau
California State Library

7.0% of the district's total employment



*Figures may not sum due to rounding

California Statewide National Security Economic Impacts Study

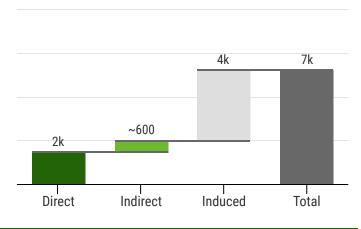
In FY 2020, **CA-34** had about **1,000** national security employees and received **\$186.0 million** in national security investment, generating about:

\$1.2 billion

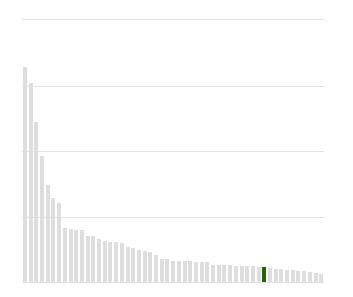
in economic activity



7,000 full-time equivalent jobs



Ranking 43 out of 53 districts in total output





1.8% of the district's total employment



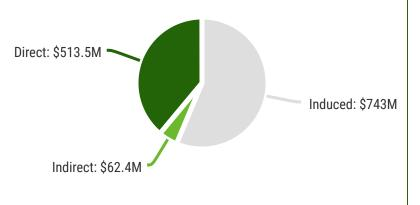
*Figures may not sum due to rounding

California Statewide National Security Economic Impacts Study

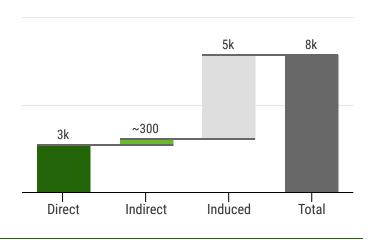
In FY 2020, **CA-35** had about **2,000** national security employees and received **\$501.1 million** in national security investment, generating about:

\$1.3 billion

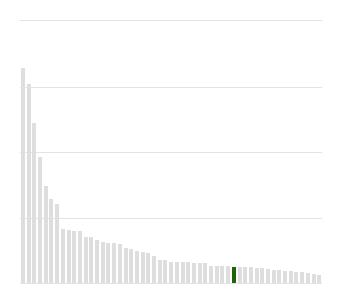
in economic activity



8,000 full-time equivalent jobs



Ranking 38 out of 53 districts in total output



California Research Bureau
California State Library

2.3% of the district's total employment



*Figures may not sum due to rounding

California Statewide National Security Economic Impacts Study

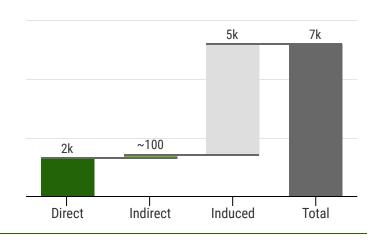
In FY 2020, **CA-36** had about **2,000** national security employees and received **\$337.9 million** in national security investment, generating about:

\$1.0 billion

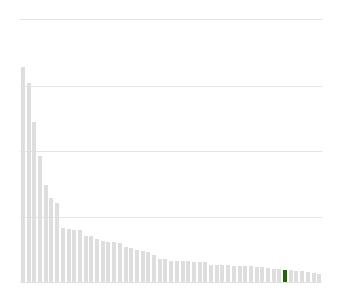
in economic activity



7,000 full-time equivalent jobs



Ranking 47 out of 53 districts in total output



California Research Bureau
California State Library

2.2% of the district's total employment



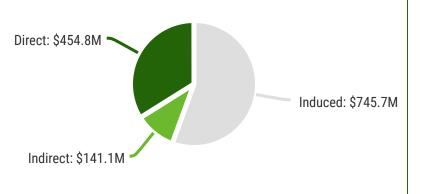
*Figures may not sum due to rounding

California Statewide National Security Economic Impacts Study

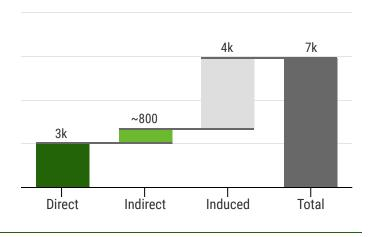
In FY 2020, **CA-37** had about **800** national security employees and received **\$464.7 million** in national security investment, generating about:

\$1.3 billion

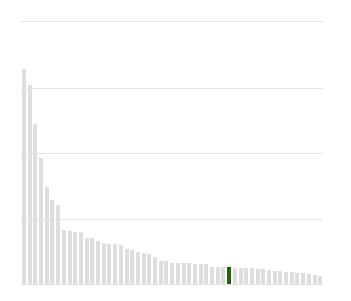
in economic activity



7,000 full-time equivalent jobs



Ranking 37 out of 53 districts in total output





2.0% of the district's total employment



*Figures may not sum due to rounding

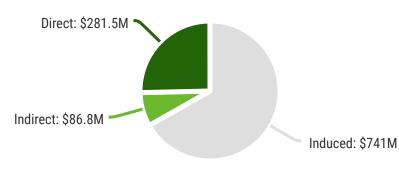
California Statewide National Security Economic Impacts Study

CA-38

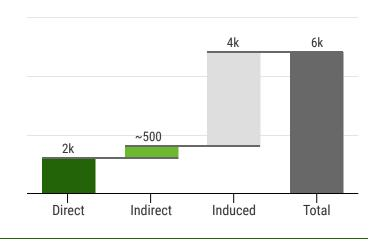
In FY 2020, **CA-38** had about **1,000** national security employees and received **\$183.3 million** in national security investment, generating about:

\$1.1 billion

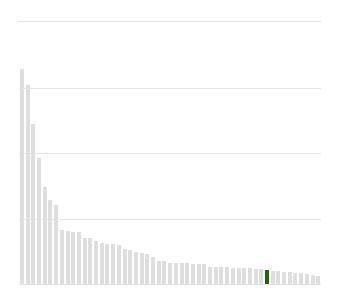
in economic activity



6,000 full-time equivalent jobs



Ranking 44 out of 53 districts in total output



California Research Bureau
California State Library

1.8% of the district's total employment

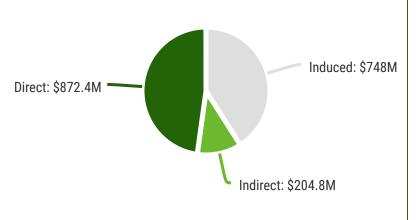


*Figures may not sum due to rounding

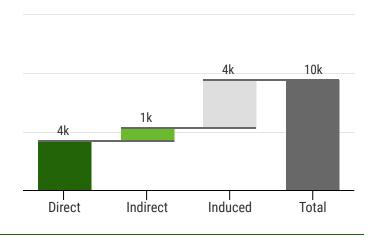
In FY 2020, **CA-39** had about **1,000** national security employees and received **\$829.1 million** in national security investment, generating about:

\$1.8 billion

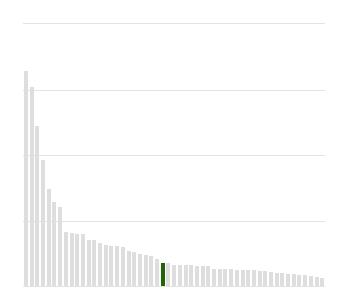
in economic activity



10,000 full-time equivalent jobs



Ranking 25 out of 53 districts in total output



California Research Bureau
California State Library

2.6% of the district's total employment



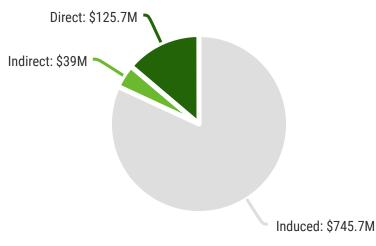
*Figures may not sum due to rounding



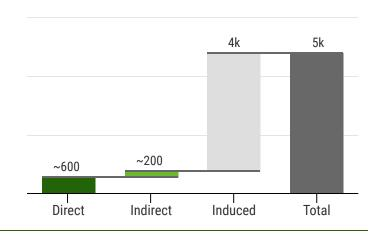
In FY 2020, **CA-40** had about **500** national security employees and received **\$208.3 million** in national security investment, generating about:

\$910.4 million

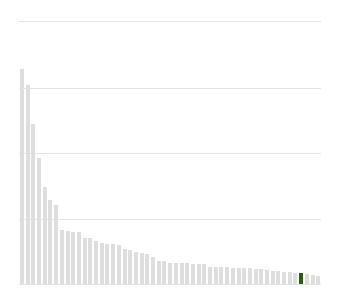
in economic activity



5,000 full-time equivalent jobs



Ranking 50 out of 53 districts in total output



California Research Bureau
California State Library

1.5% of the district's total employment



*Figures may not sum due to rounding

2021

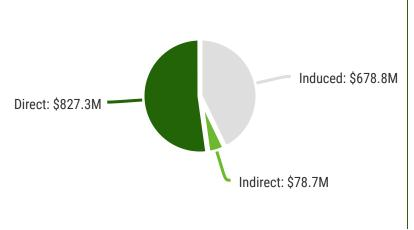
California Statewide National Security Economic Impacts Study

CA-41

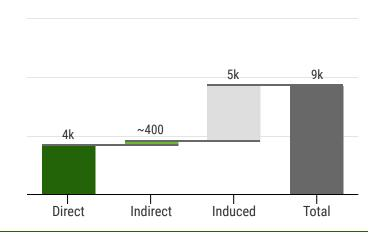
In FY 2020, **CA-41** had about **4,000** national security employees and received **\$348.7 million** in national security investment, generating about:

\$1.6 billion

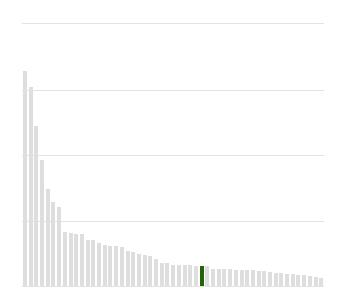
in economic activity



9,000 full-time equivalent jobs



Ranking 32 out of 53 districts in total output



California Research Bureau
California State Library

2.8% of the district's total employment

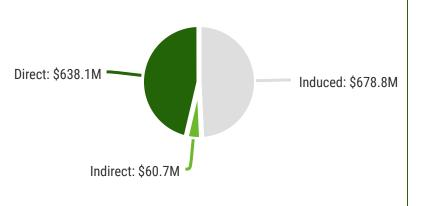


*Figures may not sum due to rounding

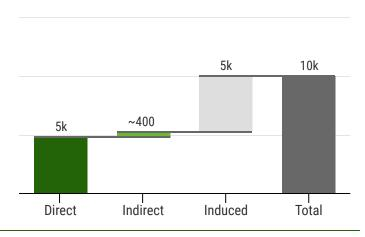
In FY 2020, **CA-42** had about **5,000** national security employees and received **\$579.1 million** in national security investment, generating about:

\$1.4 billion

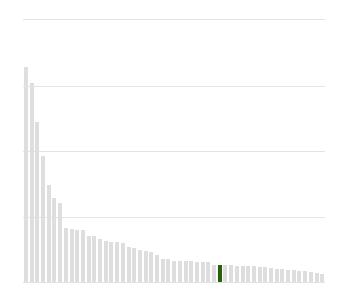
in economic activity



10,000 full-time equivalent jobs



Ranking 35 out of 53 districts in total output





2.8% of the district's total employment



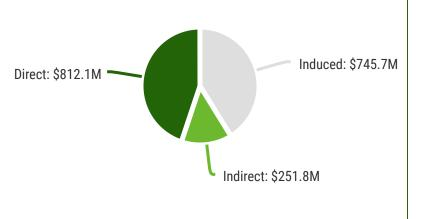
*Figures may not sum due to rounding



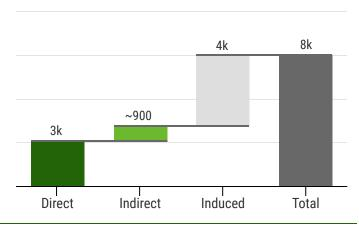
In FY 2020, **CA-43** had about **900** national security employees and received **\$948.1 million** in national security investment, generating about:

\$1.8 billion

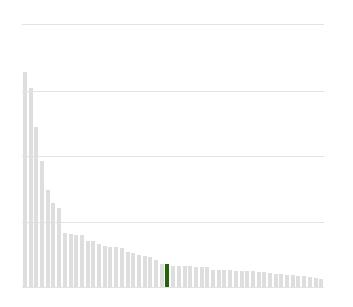
in economic activity



8,000 full-time equivalent jobs



Ranking 26 out of 53 districts in total output



California Research Bureau
California State Library

2.1% of the district's total employment

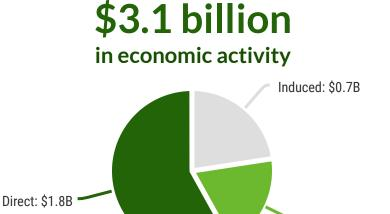


*Figures may not sum due to rounding

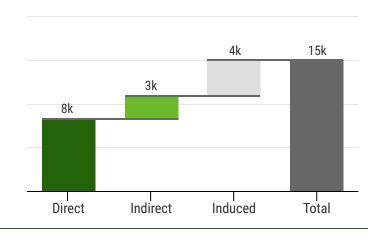
In FY 2020, **CA-44** had about **8,000** national security employees and received **\$410.6 million** in national security investment, generating about:

Indirect: \$0.6B

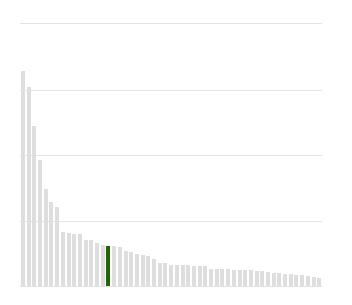
\$410.6 million in national security investment, generating about:



15,000 full-time equivalent jobs



Ranking 16 out of 53 districts in total output



4.8% of the district's total employment



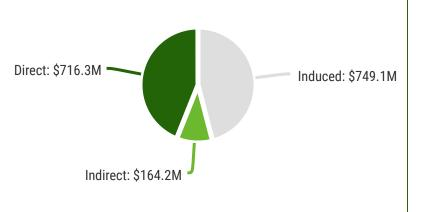
*Figures may not sum due to rounding

California Statewide National Security Economic Impacts Study

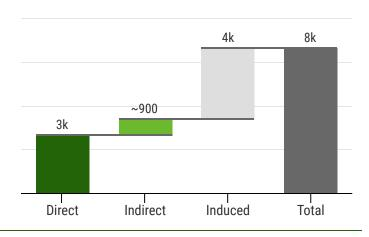
In FY 2020, **CA-45** had about **700** national security employees and received **\$783.4 million** in national security investment, generating about:

\$1.6 billion

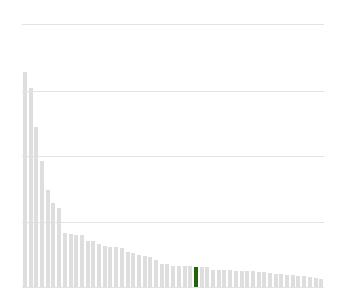
in economic activity



8,000 full-time equivalent jobs



Ranking 31 out of 53 districts in total output



California Research Bureau
California State Library

2.1% of the district's total employment



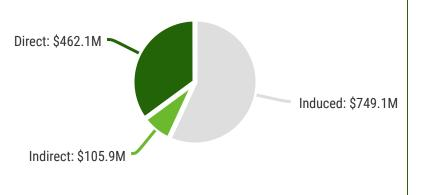
*Figures may not sum due to rounding

California Statewide National Security Economic Impacts Study

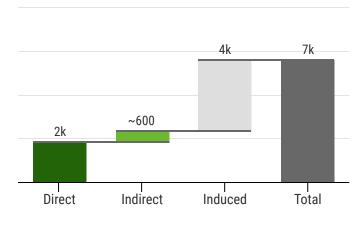
In FY 2020, **CA-46** had about **900** national security employees and received **\$439.9 million** in national security investment, generating about:

\$1.3 billion

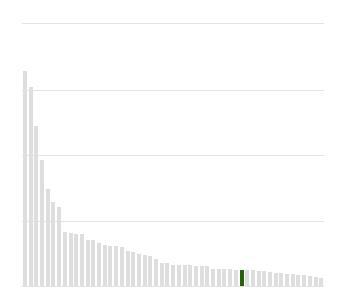
in economic activity



7,000 full-time equivalent jobs



Ranking 39 out of 53 districts in total output



California Research Bureau
California State Library

1.9% of the district's total employment



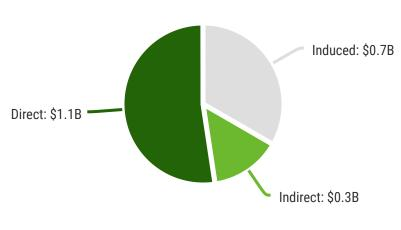
*Figures may not sum due to rounding

California Statewide National Security Economic Impacts Study

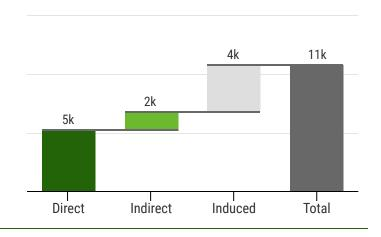
In FY 2020, **CA-47** had about **5,000** national security employees and received **\$302.2 million** in national security investment, generating about:

\$2.1 billion

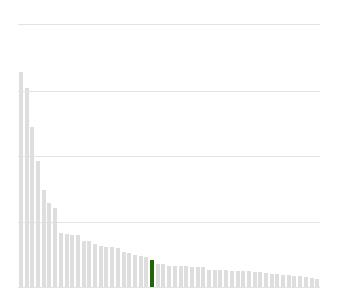
in economic activity



11,000 full-time equivalent jobs



Ranking 24 out of 53 districts in total output



California Research Bureau
California State Library

3.1% of the district's total employment



*Figures may not sum due to rounding

California Statewide National Security Economic Impacts Study

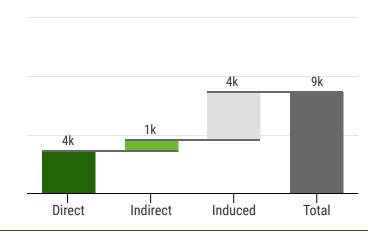
In FY 2020, **CA-48** had about **1,000** national security employees and received **\$2.0 billion** in national security investment, generating about:

\$3.0 billion in economic activity

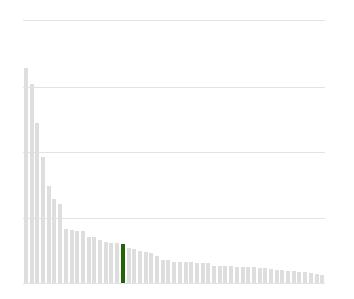
Induced: \$0.7B

Direct: \$1.9B

9,000 full-time equivalent jobs



Ranking 18 out of 53 districts in total output



California Research Bureau
California State Library

2.3% of the district's total employment



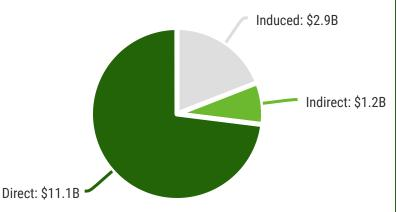
*Figures may not sum due to rounding

California Statewide National Security Economic Impacts Study

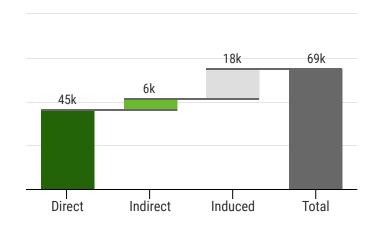
In FY 2020, **CA-49** had about **48,000** national security employees and received **\$2.8 billion** in national security investment, generating about:

\$15.3 billion

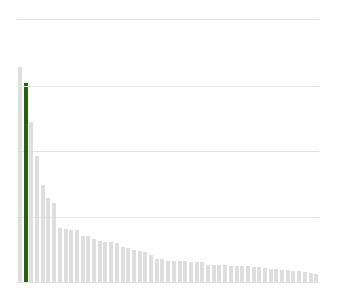
in economic activity



69,000 full-time equivalent jobs



Ranking 2 out of 53 districts in total output



California Research Bureau
California State Library

18.4% of the district's total employment

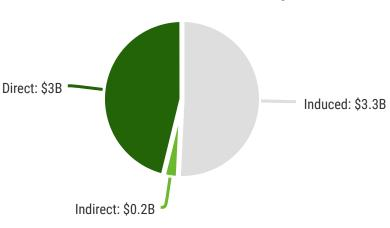


*Figures may not sum due to rounding

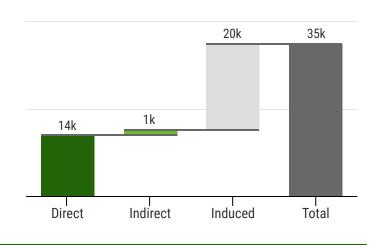
California Statewide **National Security Economic Impacts Study**

In FY 2020, CA-50 had about 13,000 national security employees and received **\$1.1 billion** in national security investment, generating about:

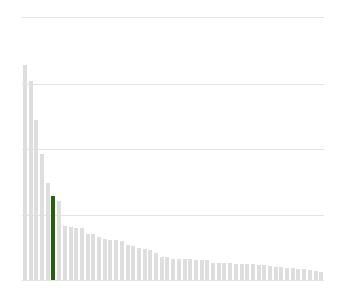
\$6.5 billion in economic activity



35,000 full-time equivalent jobs



Ranking 6 out of 53 districts in total output



California State Library

California Research Bureau

9.8% of the district's total employment

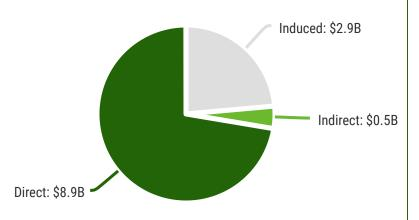


*Figures may not sum due to rounding

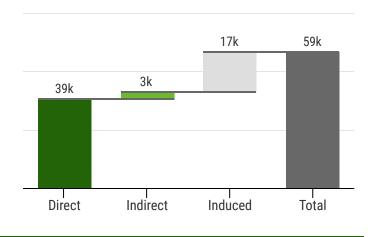
In FY 2020, **CA-51** had about **37,000** national security employees and received **\$2.3 billion** in national security investment, generating about:

\$12.3 billion

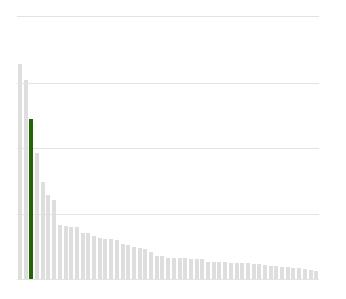
in economic activity



59,000 full-time equivalent jobs



Ranking 3 out of 53 districts in total output



California Research Bureau
California State Library

19.0% of the district's total employment



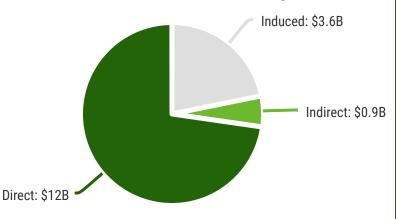
*Figures may not sum due to rounding

California Statewide National Security Economic Impacts Study

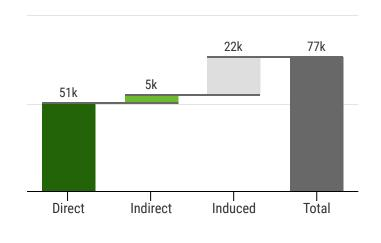
In FY 2020, **CA-52** had about **44,000** national security employees and received **\$4.0 billion** in national security investment, generating about:

\$16.5 billion

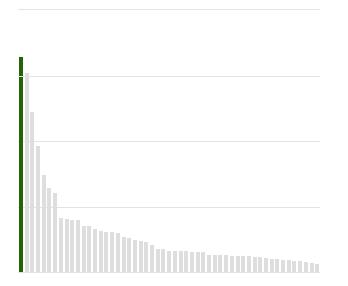
in economic activity



77,000 full-time equivalent jobs



Ranking 1 out of 53 districts in total output



California Research Bureau
California State Library

18.8% of the district's total employment



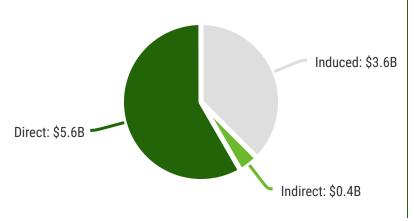
*Figures may not sum due to rounding

2021 California Statewide National Security Economic Impacts Study

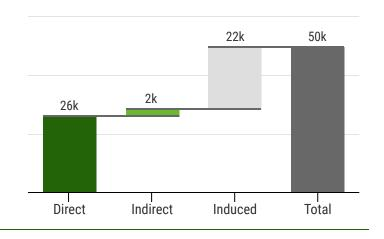
CA-53

In FY 2020, **CA-53** had about **27,000** national security employees and received **\$1.6 billion** in national security investment, generating about:

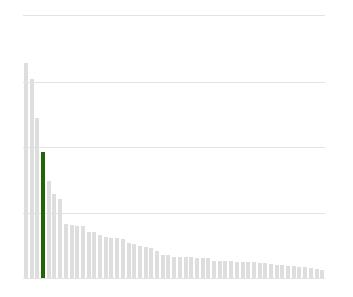
\$9.7 billion in economic activity



50,000 full-time equivalent jobs



Ranking 4 out of 53 districts in total output



California Research Bureau
California State Library

12.5% of the district's total employment



*Figures may not sum due to rounding

